Genomeditech (Shanghai) Co.,Ltd. Order: 021-68455258/50432826/50432825

Toll-free: 400 627 9288

Email: service@genomeditech.com

# Anti-HER2 hlgG1 Reference Antibody(Marbio)

### **Product Information**

Product Name Anti-HER2 hlgG1 Reference Antibody(Marbio)

Storage temp. Store at  $2-8^{\circ}$ C short term (1-2 weeks). Store at  $\leq -20^{\circ}$ C long term. Avoid

repeated freeze-thaw.

Catalog# / Size GM-87130MAB-1mg / 1 mg

GM-87130MAB-5mg / 5 mg GM-87130MAB-25mg / 25 mg GM-87130MAB-50mg / 50 mg GM-87130MAB-100mg / 100 mg

## **Antibody Information**

Expression System CHO

Aggregation < 5% as determined by SEC-HPLC

Purity > 95% as determined by SDS-PAGE

Endotoxin < 1 EU/mg, determined by LAL gel clotting assay

Sterility 0.2 µm Filtered

Target Her2

Clone Margetuximab

Alternative Names CD340, HER-2, HER-2/neu, ERBB2, MLN 19, NEU, NGL, TKR1, VSCN2,

c-ERB-2, c-ERB2

Source/Isotype Human IgG1(RDEL), Kappa

Application Flow cytometry

**Description** Human epidermal growth factor 2 is also known as erbB-2 and Neu; it is

a member of the ErbBs or type I receptor tyrosine kinase family, which also includes the epidermal growth factor receptor 1 (EGFR or HER1), erbB-3 (HER3), and erbB-4 (HER4). Amplification of the ErbB2 gene and overexpression of its product are detected in almost 40% of human breast cancers. Binding of the c-Cbl ubiquitin ligase to ErbB2 at Tyr1112 leads to ErbB2 poly-ubiquitination and enhances degradation of this kinase. ErbB2 is a key therapeutic target in the treatment of breast cancer and other carcinomas and targeting the regulation of ErbB2 degradation by the c-Cbl-regulated proteolytic pathway is one potential

therapeutic strategy.

**Formulation** phosphate-buffered solution, pH 7.4.

Version:3.1

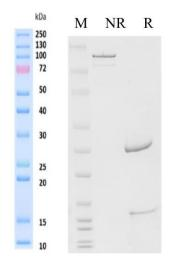
Genomeditech (Shanghai) Co.,Ltd. Order: 021-68455258/50432826/50432825

Toll-free: 400 627 9288

Email: service@genomeditech.com

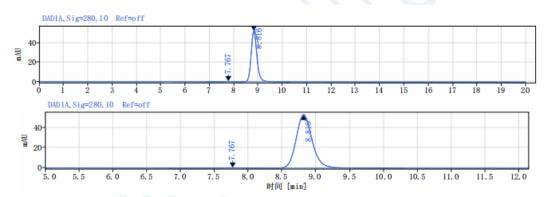
# **Data Examples**

#### **SDS-PAGE**



On SDS-PAGE under reducing (R)/non-reducing(N-R) condition. The gel was stained overnight with Coomassie Blue. The purity of the protein is greater than 95%.

#### **SEC-HPLC**



The purity of this product is more than 95% verified by SEC-HPLC

Genomeditech (Shanghai) Co.,Ltd. Order: 021-68455258/50432826/50432825

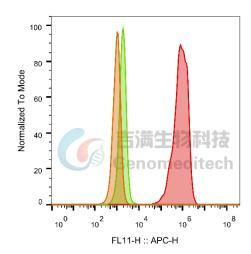
Toll-free: 400 627 9288

Email: service@genomeditech.com

# **Data Examples**

Flow cytometry

H\_HER2(ERBB2) CHO-K1 Cell Line (Catalog # GM-C18996) was stained with Anti-HER2 hlgG1 Reference Antibody(Marbio) (Catalog # GM-87130MAB) or isotype control antibody, followed by anti-Human lgG APC-conjugated Secondary Antibody.



	SampleID	Geometric Mean : FL11-H
	CHO-K1 anti-HER2+APC-2nd Ab	970
	CHO-K1 H_HER2 H_IgG+APC-2nd Ab	1866
	CHO-K1 H_HER2 anti-HER2+APC-2nd Ab	7.70E5

Fig. FACS